

DR. SUBHASH UNIVERSITY

Managed by: Dr. Subhash P. Chavda Ahir Kelavani Mandal, Junagadh Established under UGC Act 1956 and Gujarat Private University Act Dr. Subhash Road, Near Railway Crossing, Junagadh - 362001 Gujarat Ph.: 0285 – 2610055 | Web: www.dsuni.ac.in | Email: info@dsuni.ac.in

Ref. No. DSU/EXAM/2023-24/141

CIRCULAR

EXAMINATION FORM FILL-UP

Schedule for ONLINE filling-up of examination forms for appearing in End Term Examinations (Regular), Winter – 2023-24 is as under:

	School	Programs	Sem	Dates for filling the exam form & payment by Student	
No.				Regular Fee	Late Fee (Regular + 1000)
1	School of Agriculture	B.Sc. (Hons.) Agriculture	Sem-1 (Regular)	05-02-2024 to 12-02-2024	13-02-2024 to 15-02-2024

Instruction for Students:

- Student has to strictly follow the exam form schedule as mentioned in above Table.
- If student find any mismatch in name, enrolment no, subject code, subject name and for any other query, they have to immediately contact student section.
- No student will be allowed to fill exam form after 15-02-2024.
- Exam form fee for above UG program is 1000₹.
- Examination fee is non-transferable and non-refundable.

Copy to:

- 1. The Provost
- 2. The Registrar
- 3. Dean (School of Agriculture)
- 4. IT Section
- 5. Account Section
- 6. Student Section

ON SHUNDERSTYN

Ór. Vimal P. Parmar

Date: 03.02.2024

Controller of Examination Dr. Subhash University Junagadh.



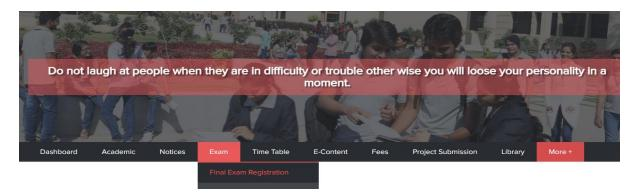
Dr. Subhash University

Examination On-line form filling manual for Students

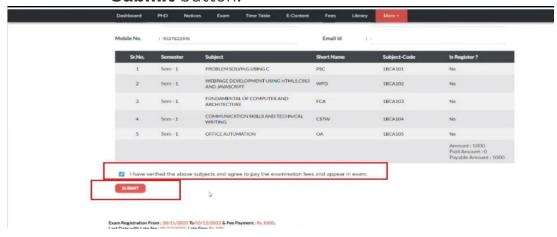
- 1st Step Visit the website https://login.dsuni.ac.in.
- 2nd Step Enter Username and Password for Login.



• 3rd Step – Click on the Exam \rightarrow Final Exam Registration/Remedial Exam Registration



 4th Step – Click on Check box to verify subjects and after that Click on Submit button.

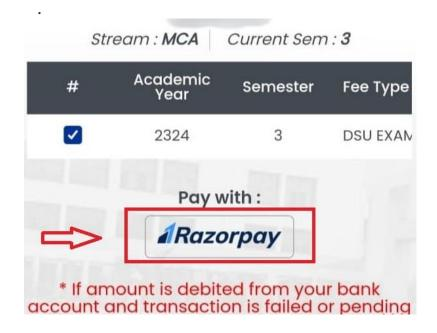


Page 1 of 2

5th Step – Pay fee by your Enrollment number, date of birth, and click
I am not a robot and then Click Search button.



• 6th Step – Next Click the Razorpay button.



- **7th Step** After Clicking Razorpay button, you have the option to pay with cards, UPI, or net banking. Select any one option and go to the payment.
- **8th Step** If the amount is deducted from your bank account successfully and message is not displayed, then wait for 24 hours.
